

CAPITALAND LIMITED

Strategic Restructuring of CapitaLand Limited and Listing of CapitaLand Investment 19 July 2021



Disclaimer



This presentation may contain forward-looking statements. Actual future performance, outcomes and results may differ materially from those expressed in forward-looking statements as a result of a number of risks, uncertainties and assumptions. Representative examples of these factors include (without limitation) general industry and economic conditions, interest rate trends, cost of capital and capital availability, availability of real estate properties, competition from other developments or companies, shifts in customer demands, shifts in expected levels of occupancy rate, property rental income, charge out collections, changes in operating expenses (including employee wages, benefits and training, property operating expenses), governmental and public policy changes and the continued availability of financing in the amounts and the terms necessary to support future business.

You are cautioned not to place undue reliance on these forward-looking statements, which are based on the current view of management regarding future events. No representation or warranty express or implied is made as to, and no reliance should be placed on, the fairness, accuracy, completeness or correctness of the information or opinions contained in this presentation. Neither CapitaLand Limited ("CapitaLand" or the "Company") nor any of its affiliates, advisers or representatives shall have any liability whatsoever (in negligence or otherwise) for any loss howsoever arising, whether directly or indirectly, from any use of, reliance on or distribution of this presentation or its contents or otherwise arising in connection with this presentation.

The past performance of CapitaLand or any of the listed funds managed by CapitaLand Group ("CL Listed Funds") is not indicative of future performance. The listing of the shares in CapitaLand ("Shares") or the units in the CL Listed Funds ("Units") on the Singapore Exchange Securities Trading Limited ("SGX-ST") does not guarantee a liquid market for the Shares or Units.

This presentation is for information only and does not constitute an invitation or offer to acquire, purchase or subscribe for the Shares, Units or shares of CapitaLand Investment Limited ("CLI") (formerly known as CapitaLand Financial Limited and CapitaLand Investment Management Limited)⁽¹⁾. No offering of Shares, Units or shares of CLI is being made in connection with the matters discussed herein in Singapore or otherwise.

The directors of the Company (including any who may have delegated detailed supervision of the preparation of this presentation) have taken all reasonable care to ensure that the facts stated and all opinions expressed in this presentation in each case which relate to the Company, CLI and CapitaLand Integrated Commercial Trust ("CICT") (excluding information relating to CLA Real Estate Holdings Pte. Ltd. ("CLA" or the "Offeror") or any opinion expressed by the Offeror) are fair and accurate and that, where appropriate, no material facts which relate to the Company, CLI and CICT have been omitted from this presentation, and the directors of the Company jointly and severally accept responsibility accordingly. Where any information which relates to the Company, CLI and CICT has been extracted or reproduced from published or otherwise publicly available sources or obtained from the Offeror, the sole responsibility of the directors of the Company has been to ensure that, through reasonable enquiries, such information is accurately extracted from such sources or, as the case may be, reflected or reproduced in this presentation. The directors of the Company do not accept any responsibility for any information relating to the Offeror or any opinion expressed by the Offeror or any opinion expressed by the Offeror.

Notes:

CLI effected a change of name from CapitaLand Financial Limited to CapitaLand Investment Management Limited on 22 Mar 2021 and subsequently from CapitaLand Investment Management Limited to CapitaLand Investment Limited on 18 Jun 2021

Contents



1.	Proposed Transaction	Page 4
2.	Introducing CapitaLand Investment	Page 8
3.	CLI's Growth Strategy	Page 19
4.	Conclusion	Page 29
5.	Important Dates and Times for EGM and Scheme Meeting	Page 31
6.	Appendix	Page 38

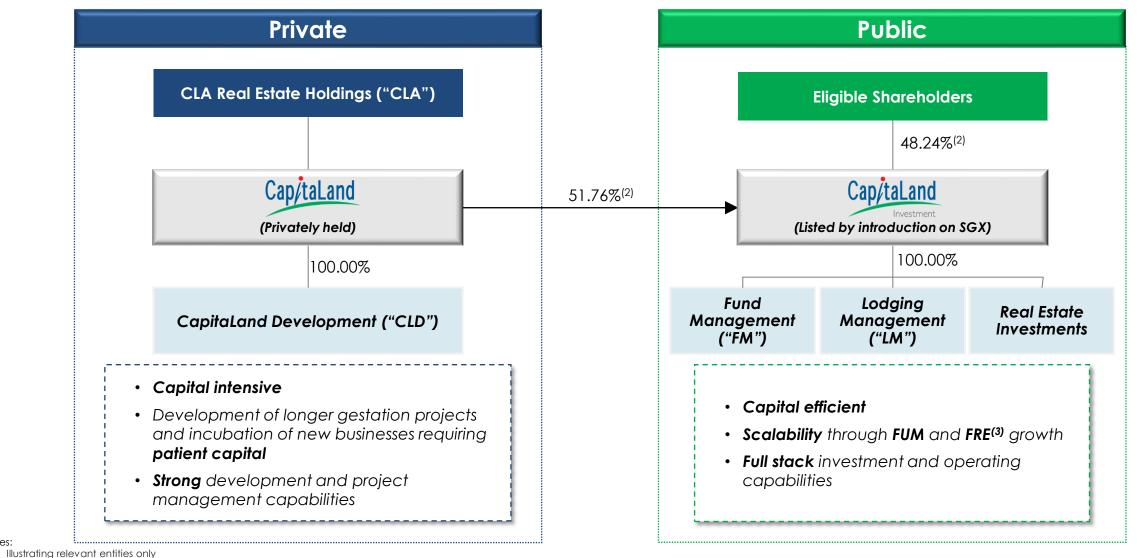
Proposed Transaction

Restructuring to Sharpen Strategic Focus

Cap/taLand

Development business to be privatised • Investment Management business to be listed⁽¹⁾

Post-transaction Structure



(2) Based on shareholdings as at 7 Jul 2021

Notes:

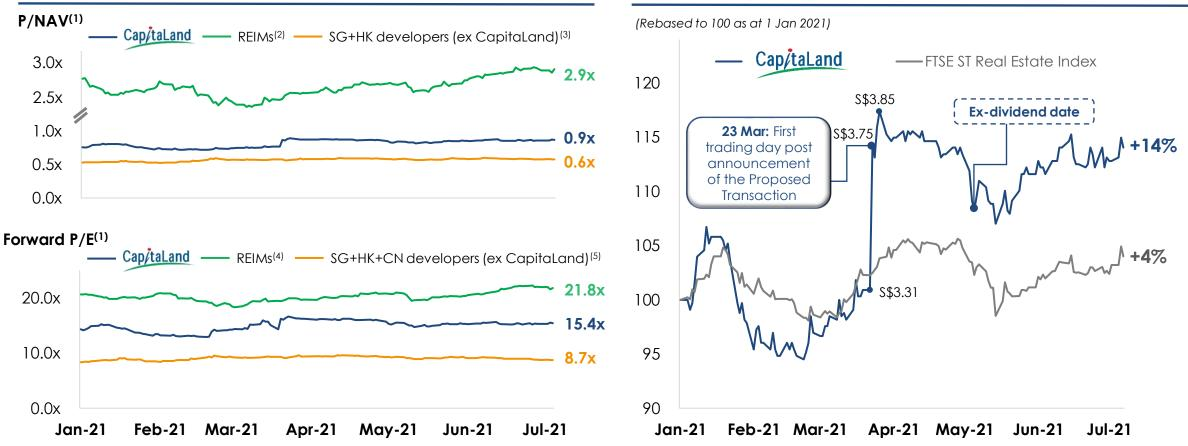
Proposed Transaction Intended to Unlock Long-term Value



CapitaLand's YTD share price performance signals positive market reception to the proposed transaction

YTD share price performance

Multiples performance



Public markets value REIMs differently from developers; Listed REIMs trade at a premium to traditional developers

Source: FactSet as at 7 Jul 2021

Notes:

1) From 1 Jan 2021 to 7 Jul 2021

(2) Based on market cap weighted average; includes Charter Hall Group, Goodman Group, Lendlease Group, ESR Cayman Ltd.

(3) Based on market cap weighted average; includes City Developments Limited, Frasers Property Ltd., Singapore Land Group Ltd., Sun Hung Kai Properties Limited, Hang Lung Properties Limited, CK Asset Holdings Limited

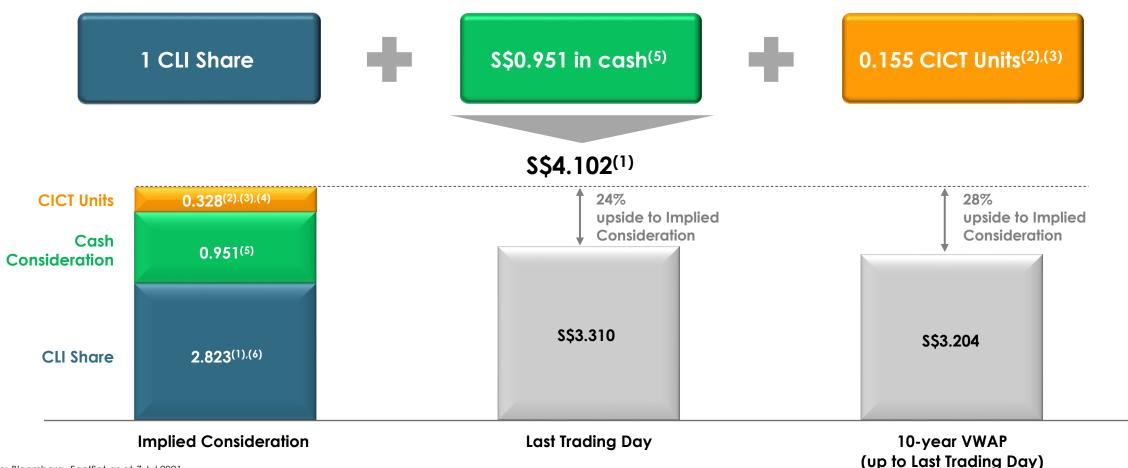
(4) Based on market cap weighted average; includes Charter Hall Group, Goodman Group, Lendlease Group, ESR Cayman Ltd., Brookfield Asset Management Inc., Blackstone Group Inc.

(5) Based on market cap weighted average; includes City Developments Limited, Frasers Property Ltd., Sun Hung Kai Properties Limited, Hang Lung Properties Limited, CK Asset Holdings Limited, China Vanke Co. Ltd, China Resources Land Limited

Implied Consideration for Eligible Shareholders



For every <u>1 CapitaLand Share</u>, Eligible Shareholders will receive:



Source: Bloomberg, FactSet as at 7 Jul 2021

Notes: Eligible Shareholders exclude CLA; Last Trading Day - 19 Mar 2021

- (1) Based on share capital of 5,203,195,792 CapitaLand Shares (excluding treasury shares) as at 7 Jul 2021
- (2) The number of CICT Units which each Eligible Shareholder shall be entitled to pursuant to the Scheme shall be rounded down to the nearest whole number, and fractional entitlements shall be disregarded

(3) The distribution ratio of the CICT DIS is derived based on 388,242,247 CICT Units divided by 2,510,089,243, being the number of CapitaLand Shares held by the Eligible Shareholders as at 7 Jul 2021. Such distribution ratio will not change assuming there is no change to CLA's shareholding in CapitaLand as at the Record Date. CLA will not participate in the CICT DIS and the CICT Units that CLA would have been entitled to receive had it participated in the CICT DIS will be distributed to Eligible Shareholders as part of the Scheme

- (4) Based on CICT's 1 month VWAP of \$\$2.122/CICT Unit as at Last Trading Day. The 1 month VWAP up to 7 Jul 2021 is \$\$2.120/CICT Unit
- (5) The aggregate Cash Consideration that is payable by CLA to any Eligible Shareholder as at the Record Date in respect of the Shares held by such Eligible Shareholder will be rounded to the nearest whole cent

(6) Based on CLI's pro forma NAV of \$\$14.7B as at 31 Dec 2020, excluding the effect of acquisitions and disposals. CLI is valued at 1x NAV for illustrative purpose to determine Implied Consideration. CLI's pro forma NAV including the effects of acquisitions and disposals. CLI is valued at 1x NAV for illustrative purpose to determine Implied Consideration. CLI's pro forma NAV including the effects of acquisitions and disposals is \$\$15.1B (\$\$2.897/share)

CapitaLand Investment

A Leading Listed Global Real Estate Investment Manager (REIM)



Introducing CapitaLand Investment

A leading listed global REIM* with strong Asia foothold comprising:





Fund Management

- Leading listed APAC-focused global REIM
- A leading S-REIT/BT platform^{(1),(2)}
- Double-digit historical 5Y FUM CAGR⁽³⁾





Real Estate Investments

Stakes in Listed Funds

\$\$7.7B market value⁽²⁾

- Stable distributions from Listed REITs and BTs
- Sponsor stakes ranging from ~18-40%

Stakes in Unlisted Funds

S\$5.5B carrying value⁽⁸⁾

- Exposure to multi-sector investment strategies
- Sponsor stakes ranging from ~6-55%

Investment Properties

• Diversified, high quality pipeline

Pipeline Assets Recurring **EBITDA RE AUM** S\$10.1B⁽⁹⁾

Notes:

- *Upon Listing
- By market capitalisation Market data as at 7 Jul 2021

1

- (2) FY 2015 - FY 2020 CAGR of ~11% (3)
- As at 31 Dec 2020 (4)
- (5)Based on target of 160,000 units by 2023 from ~123,000 units as at 31 Dec 2020
- NAV based on pro forma financial statements for FY 2020, excludes NCI and Perpetual Securities

Excluding the impact of revaluation and impairment, our Group registered FY 2020 EBITDA of \$\$1,343M comprising Fee Income-related Business of \$\$286M and Real Estate Investments of \$\$1,039M and corporate & others of \$\$18M

- Carrying value of stakes owned as at 31 Dec 2020
- Planned for monetisation in the next three to four years (9)

Key Competitive Advantages

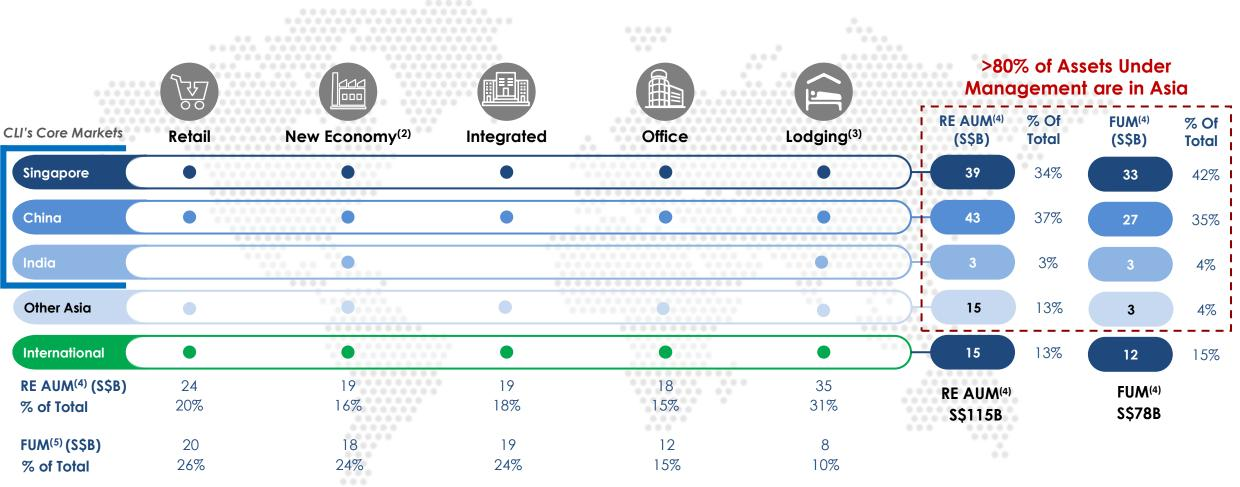


10

	al listed REIM with a ership position in Asia	Long-standing presence and track record in core markets >80% of RE AUM in Asia
2 full st	and FRE growth through ack investment and ating capabilities	A leading listed global Real Estate Investment Management platform (upon Listing) Experienced multi-sector asset and platform manager Best-in-class in-house operating platforms
3 inves	en track record of tment management see income growth	3-year FUM CAGR ⁽¹⁾ of 15% and FRE CAGR of 12% Complemented by distinctive longer-stay lodging platform, with 3-year lodging units under management CAGR of 20% ⁽¹⁾
4 Capit retain	taLand ecosystem ned	Investment partners and/or co-investors Acquisition ROFR provides a pipeline of investment opportunities over completed assets of CapitaLand of up to \$\$7.6B ⁽²⁾
5 Expendence	rienced leadership	Average of ~20 years of relevant experience across the leadership team Supported by over 260 IAM ^{(3),(4)} specialists globally
Notes: (1) From FY 2017 to FY 2020 (2) Based on RE AUM. Exclud (3) See Glossary (4) As at 7 Jul 2021 (As if the	de strata Scheme had been completed)	

Global Player With Strong Asian Presence

Coverage in over 230⁽¹⁾ cities across more than 30 countries • Long-standing presence and track record in core markets



Notes:

(1) As at 31 Dec 2020; As at 31 Mar 2021, our coverage spans over 240 cities

(2) Includes Industrial, Logistics, Business Parks and Data Centres

(3) Includes Multi-family

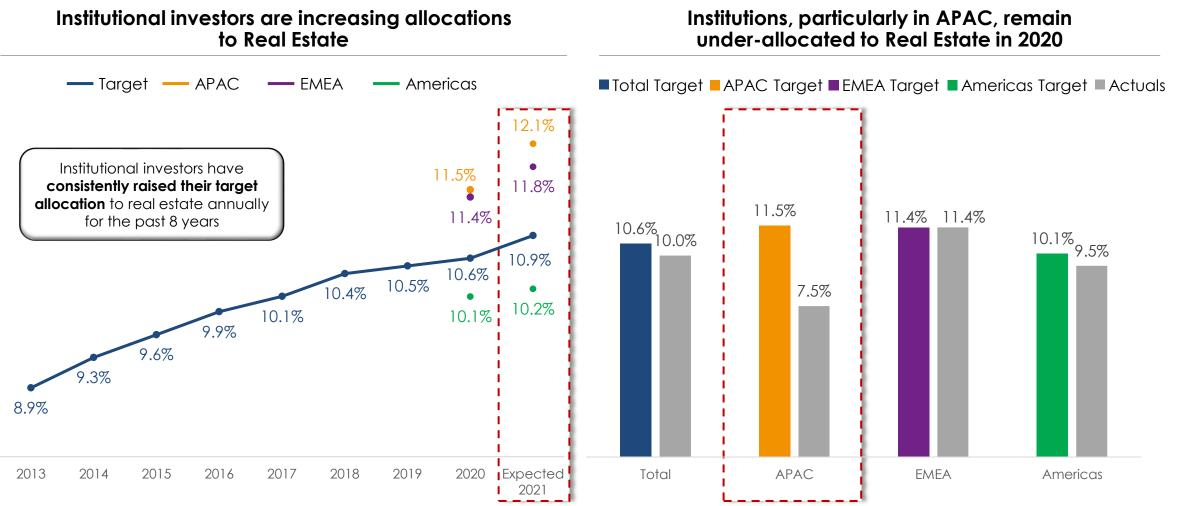
(4) As at 31 Dec 2020; As at 31 Mar 2021, our FUM is S\$79B

(5) As at 31 Dec 2020; Excludes residential strata FUM, which comprises ~1% of total FUM

Cap/taLand

RE AUM Growth Led By Asia Pacific

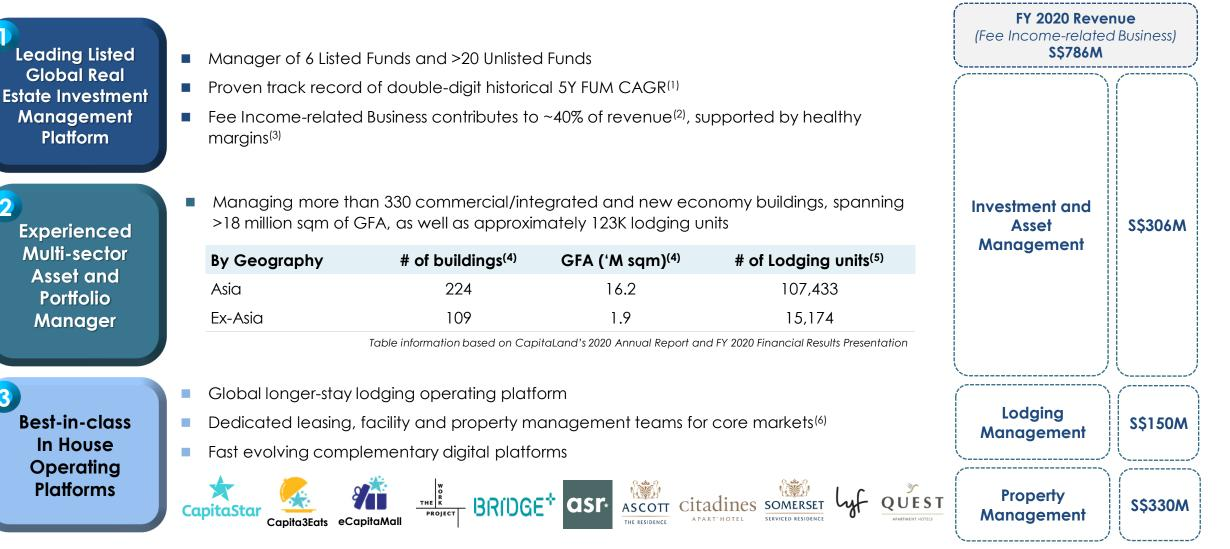




Substantial potential for further capital flows to real estate private equity funds and listed REITs over the next few years, with growth led by Asia Pacific

CLI's Value Propositions





- Notes:
- FY 2015 FY 2020 CAGR of ~11%

Platform

Portfolio

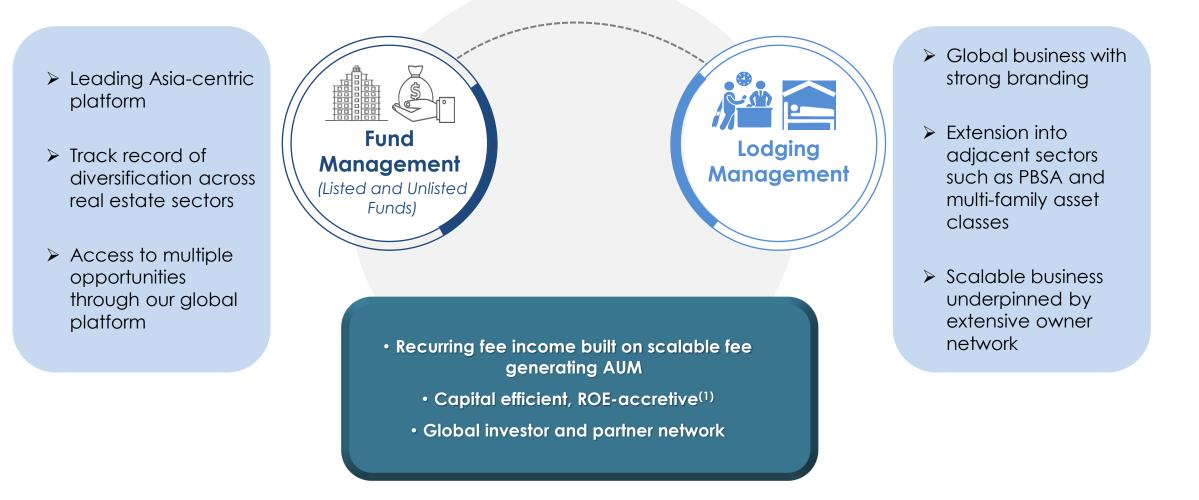
In House

- Based on FY 2020 Revenue
- Average IAM EBITDA margin of ~56% from FY2017 FY2020
- Excludes Lodaina
- Includes other lodging assets such as hotels and residential leasing; excludes Multi-family
- Includes Singapore, PRC and India

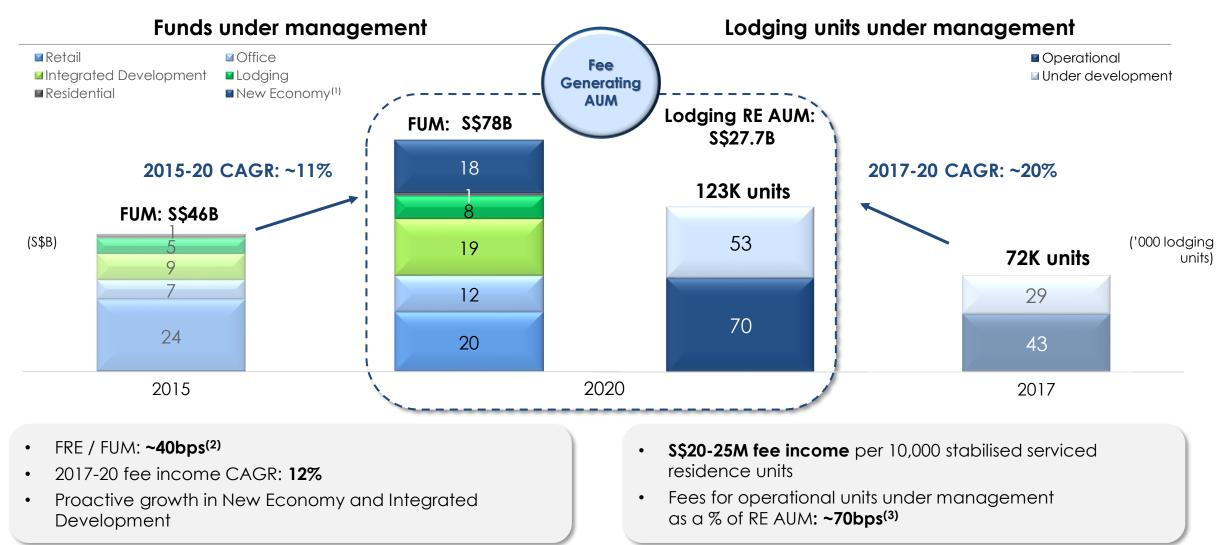
Structured to Augment Investment Management Growth



Synergistic fund and lodging management platforms to scale fee income



Growing Fee Generating AUM Through Two Complementary CapitaLand Platforms



Notes:

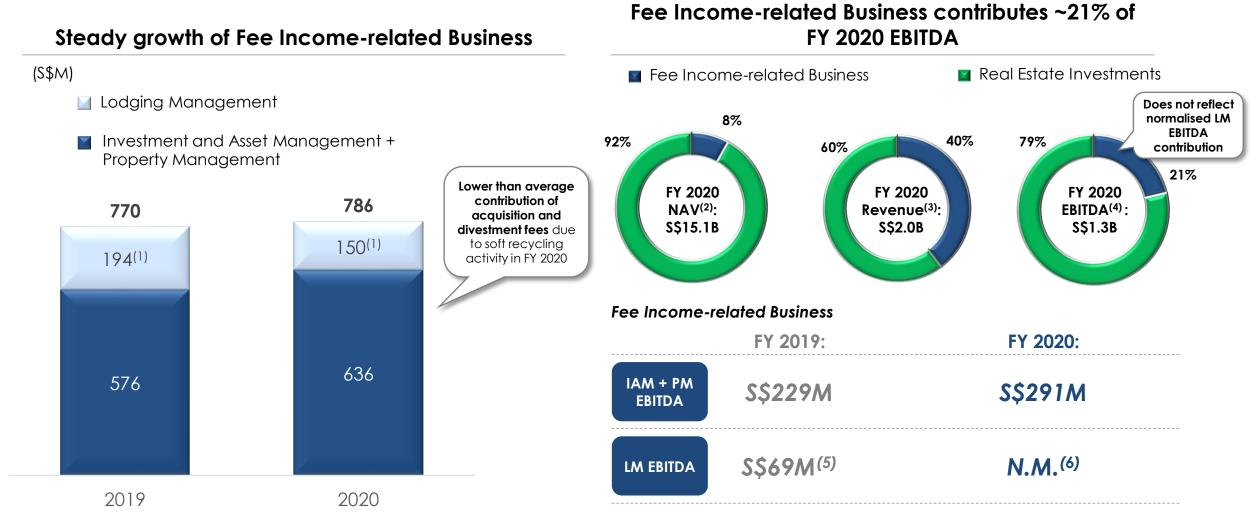
(3) Based on FY 2019 numbers

⁽¹⁾ Includes Industrial, Logistics, Business Parks and Data Centres

⁽²⁾ Refers to IAM fees collected from REITs and Fund Management / FUM, averaged over FY 2017 – FY 2020

Proven track record of investment management and fee income growth

Steady Growth in Fee Income Supported by Healthy Margins CapitaLand



Notes:

(1) Revenue excludes income from leases

(2) NAV based on pro forma financial statements for FY2020, excludes NCI and Perpetual Securities

(3) Includes Corporate, others and intercompany elimination of -\$\$117M under Real Estate Investments

(4) Excluding the impact of revaluation and impairment, our Group registered FY2020 EBITDA of \$\$1,343M comprising Fee Income-related Business of \$\$286M and Real Estate Investments of \$\$1,039M and corporate & others of \$\$18M

(5) Normalised LM EBITDA of \$\$69M comprising LM fees, leases and contributions from acquired platforms (namely QSA Group, Synergy Global Housing and TAUZIA Hotel Management)

(6) N.M. as lodging business was adversely impacted by COVID-19 pandemic and registered negative EBITDA as a whole

Proposed Transaction Preserves the Benefits of the CapitaLand Ecosystem





- (1) The ROFR will become effective on the Listing Date and operate to give CLI a right of first refusal under certain terms and conditions to acquire Relevant Assets that CapitaLand or any of its subsidiaries wishes to dispose of. CLI may exercise the right to acquire the Relevant Assets (or, as the case may be, the interests in the Relevant Assets) for its own portfolio of pipeline assets, or CLI may exercise it in favour of any Relevant CLI Entity. "Relevant Assets" refers to any operational, income-producing properties for the following non-exhaustive uses: residential, retail, office, business park, industrial, logistics, data centre and mixed use properties, and lodging related (including multi-family, purpose built student accommodation, hotels and serviced apartments, amongst others) located anywhere in the world, and where the context so admits, shall include the shares and equity interests of any single purpose company or entity established to hold the Relevant Asset
- (2) "Development Opportunity" refers to any investment opportunity that is identified for acquisition/investment by any member of the CLI Group, in the development or redevelopment (excluding asset enhancement initiatives) of any real estate for the following non-exhaustive uses: residential, retail, office, business park, industrial, logistics and/or data centre, mixed use, and lodging related (including multi-family, purpose built student accommodation, hotels and serviced apartments, amongst others) located anywhere in the world

5

Experienced Leadership



Diversified relevant expertise with average experience of ~20 years across the leadership team



Supported by a global team of over 260 Investment and Asset Management specialists⁽¹⁾

(1) As at 7 Jul 2021 (As if the Scheme had been completed)

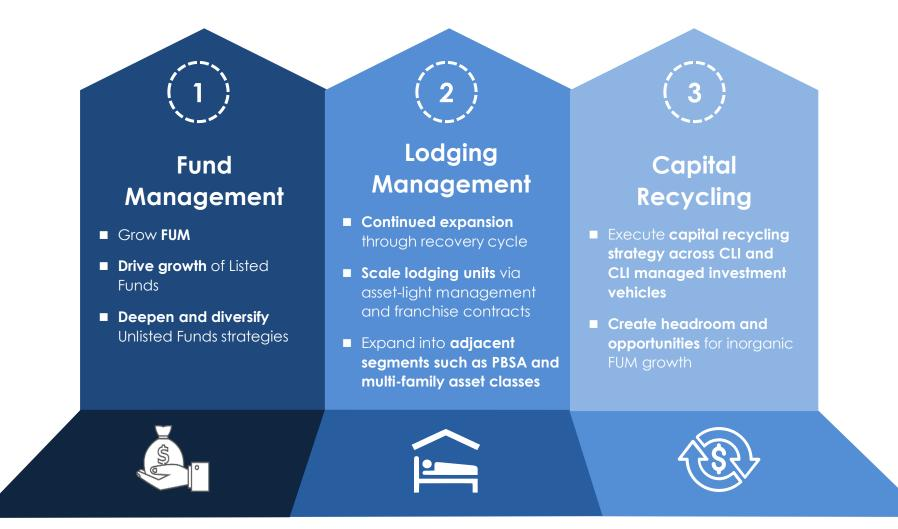
Note:

CLI's Growth Strategy

CLI's Roadmap to Sustainable FUM and FRE growth



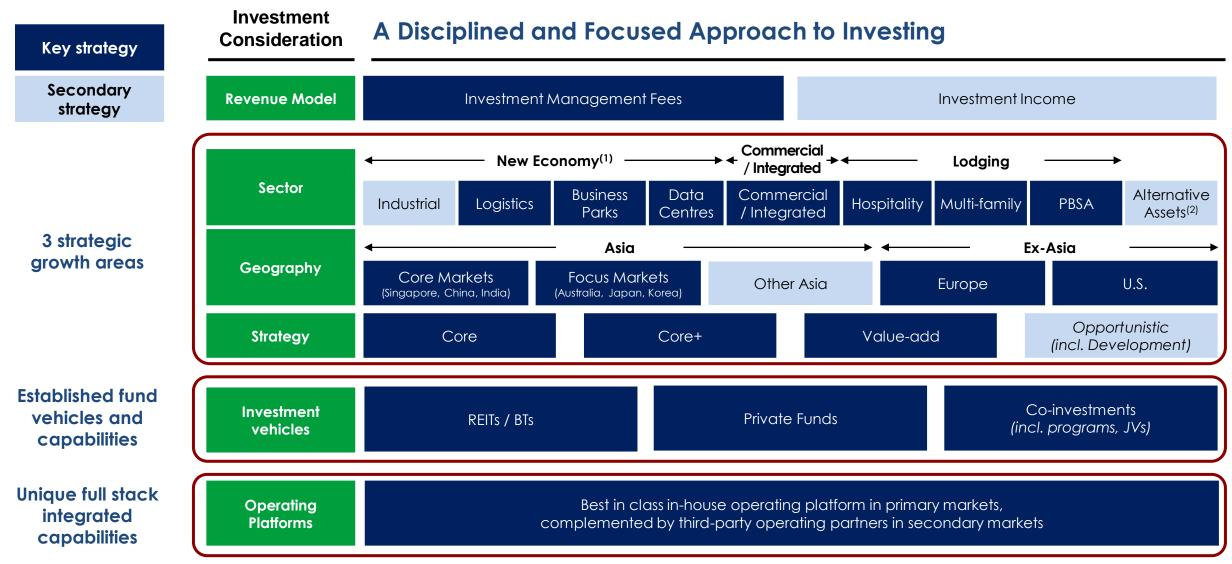
A robust investment framework across three synergistic growth drivers



CLI's Fund Management Strategy



Capitalise on proven FM expertise and integrated RE capabilities to grow identified growth areas



Notes:

(1) Includes digital infrastructure assets

(2) Includes real estate debt and residential focused Unlisted Funds

1 Strategic Growth Areas

Cap/taLand

To build FUM through long-standing sectorial and geographical expertise complemented with tested strategies Selected Recent Transactions⁽¹⁾

Jelecie	Sector	 Announced Value (\$\$)⁽²⁾ 	Project Status	🗣 Geography 🚽	• Strategy —
	Data Centres				
	 Acquisition of DC portfolio in Europe in Mar (AREIT) 	S\$904.6M	FUM	Ex-Asia	Core
	 Acquisition of a hyperscale DC campus in Minhang, Shanghai in Apr 	S\$757.7M	Pipeline	Asia	Value-add
New Economy	 Acquisition and development of prime site in Navi Mumbai, India into a DC campus in Ju (AIT) 	l \$\$216.6M ⁽³⁾	FUM	Asia	Opportunistic→Core
	Logistics and Business Parks				
	 Forward purchase of an IT Park at Hebbal, Bangalore in Mar (AIT) 	S\$268.2M	FUM	Asia	Opportunistic→Core
	 JV for logistics development project in Japan in Jul 	\$\$90.8M ⁽³⁾	Pipeline	Asia	Opportunistic
	<u>Multi-family</u>				
	Programmatic JV to acquire and develop multi-family assets (Dec 2020)	\$\$416.1M ⁽⁴⁾	Pipeline	Ex-Asia	Opportunistic
	PBSA				
	 Acquisition of an income-generating PBSA in Atlanta, Georgia in Jan (ART) 	S\$126.3M	FUM	Ex-Asia	Core
Longer-stay Lodging	 JV between The Ascott Limited and ART to develop a PBSA in Columbia, South Carolina in Jun 	S\$146.2M	FUM/Pipeline	Ex-Asia	Opportunistic→Core
	Others				
	Acquisition of 3 freehold rental housing properties in central Sapporo, Japan in Jun (ART)	S\$85.2M	FUM	Asia	Core
	 Acquisition of 2 turnkey lodging properties in France and Vietnam in Jun (ASRGF) 	\$\$210.0M	FUM	Asia/Ex-Asia	Opportunistic
Commercial /	 CapitaSpring (JV between CapitaLand, CICT and Mitsubishi Estate Co. in 2017; Expected completion as a 51-storey integrated development in 2H 2021) 	S\$1.8B ⁽³⁾	FUM/Pipeline	Asia	Opportunistic→Core
Integrated	 Raffles City The Bund (Acquired by RCCIP III in 2018; Opened in Jul 2021) 	S\$3.9B	FUM	Asia	Value-add
	 ABI Plaza (Acquired in Nov 2020 by CAP I) 	S\$200.0M	FUM	Asia	Value-add

1) Announced in 2021, unless stated otherwise

(2) Based on announced agreed property value (100% basis) or purchase/investment consideration where applicable

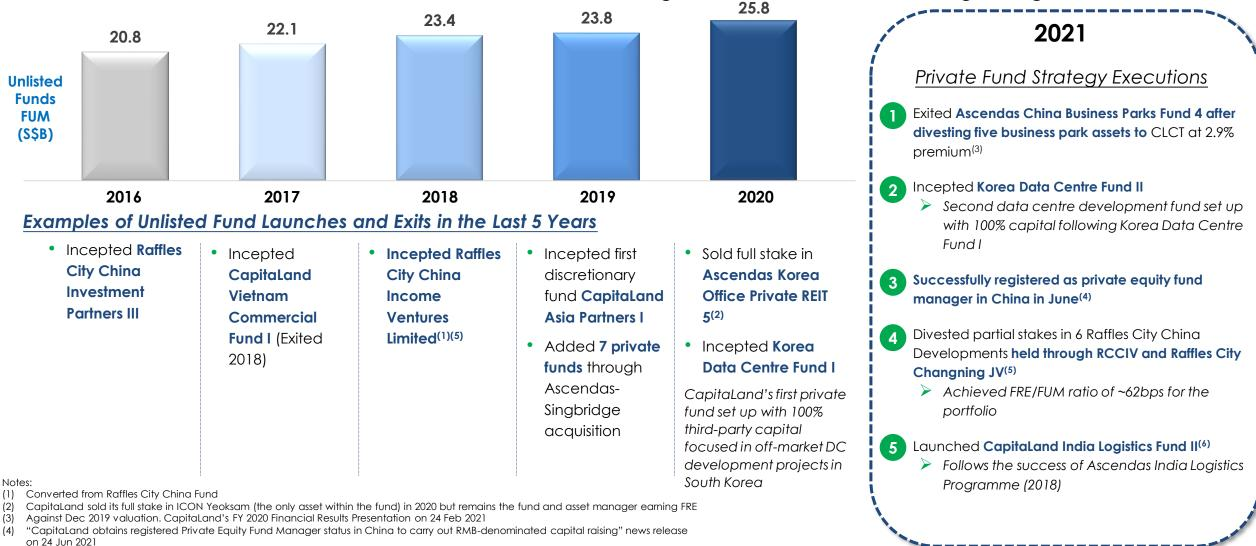
(3) Estimated total development cost

(4) Total gross asset value

Building on Existing Private Investment Solutions and Execution Track Record



More than 20 active Unlisted Funds of varied themes, vintages and fund structures, and growing...



5) "CapitaLand inks RMB46.7 billion deal with Ping An Life Insurance to divest partial stakes in six Raffles City developments in China" news release on 28 Jun 2021

(6) "CapitaLand launches second \$\$400 million logistics private fund in India" news release on 7 Jul 2021

Drive Sustainable Distributions and Value Creation in Listed Funds

ASCOTT

RESIDENCE TRUST



Continue to support listed REITs/BTs expansion and proactively ensure they are well-optimised for growth

Mandate expansions which created greater growth runway

- **CLCT** <u>2020</u>: New economy asset classes
 - <u>2020</u>: Diversification into business parks
- **ART** <u>2021</u>: PBSA

Cap/taLand

China Trust

- \succ <u>2021</u>: First PBSA acquisition
- CLMT⁽¹⁾ Pivot into New Economy (2021)

Enhanced competitiveness through mergers

CICT – <u>2020</u>: Largest proxy for Singapore's commercial real estate



 ART – <u>2019</u>: Largest hospitality trust in Asia Pacific Delivering on acquisitions-led growth

- **AREIT** Asset and geographic diversification
 - <u>2021</u>: Debut investment in European data centres
 - 2019: Maiden investment in US business parks
- AIT Develop and acquire new economy assets
 - <u>2021:</u> Maiden acquisition and development of prime site in Navi Mumbai, India into a DC campus; Forward purchase of an IT Park at Hebbal, Bangalore, as well as forward purchase of an industrial facility at Mahindra World City Chennai





Our REITs/BTs FUM grew at ~15% CAGR between 2015 and 2020 and are well-positioned to continue their strong growth trajectory

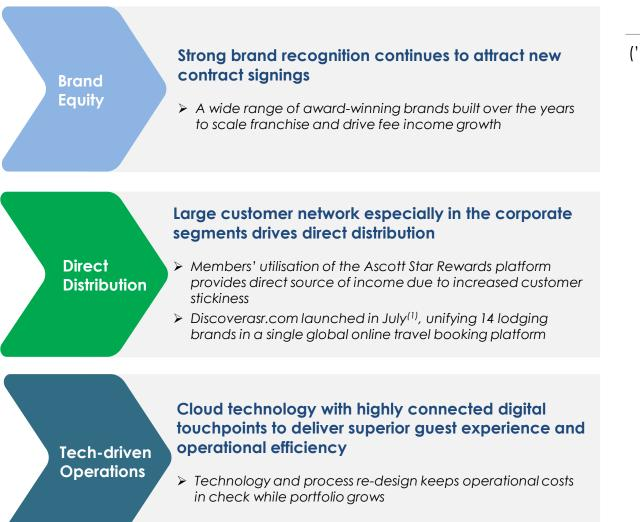
Cap/taLand

Malavsia Trust

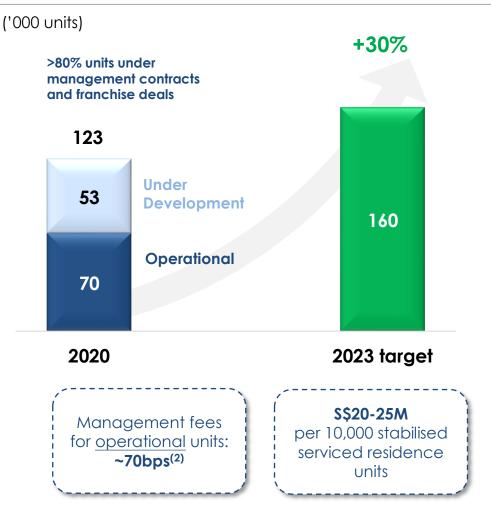
Lodging Management Strategy

Driving growth through an asset-light and ROE-accretive business model

Key Strategies



Lodging units under management



Notes:

(1) "Ascott launches discoverasr.com to unify 14 lodging brands on one global online travel booking platform". www.capitaland.com. 8 Jul 2021.

(2) Represents fees as a percentage of RE AUM. Based on FY 2019 numbers

Lodging Management Strategy (Cont'd)

Key competitive advantage



Product business model better suits post-COVID environment





"Self-contained" apartments offering kitchenettes and larger living areas



Transferrable lodging skillsets to expand into adjacent

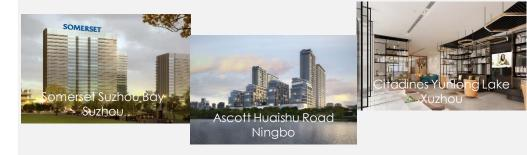
Tech-driven operations



Enhanced 'Ascott Cares commitment - telehealth, telecounselling, travel security advisory assistance



- Operating platform delivered positive cashflow for FY 2020⁽¹⁾
- Focus on markets with positive macro trends and deep demand
- Grow presence in geographies with strong domestic travel trends in face of COVID restrictions
 - E.g. 80% YoY growth with over 9,400 units • secured in China in 2020⁽¹⁾
- Record signings of >14,200 units across 71 properties in 2020 despite COVID-19⁽¹⁾



Global Operating Expertise

longer-stay segments to diversify portfolio PBSA SS273M⁽²⁾ announced year to date



Private Rental Sector (includes coliving and senior living) SS295M⁽³⁾announced vear to date

Notes:

As announced on 24 Feb 2021 (CapitaLand Limited FY 2020 Financial Results Presentation)



(3) Incudes ART's Jun 2021 acquisition of 3 freehold rental housing properties in central Sapporo for \$\$85.2M, as well as ASRGF's Jun 2021 acquisition of 2 properties in France and Vietnam for \$\$210M

3 Disciplined Capital Recycling to Fund Growth Initiatives



Gross divestments since 2018⁽¹⁾ CapitaLand ■ REITs/BTs (S\$M) 11,259 Average premium 466 above fair value of ~11% achieved⁽²⁾ 5,932 S\$3B 755 10,793 3,995 recycling 3.041 target 764 5,177 1,431 3,231 1.610 **2019**⁽³⁾ **2020**⁽⁴⁾ 2018 2021 YTD

Disciplined capital recycling **consistently above annual** target of \$\$3B at average of ~\$\$4B/year



Achieved annual recycling target for 2021 6 months ahead of expectations

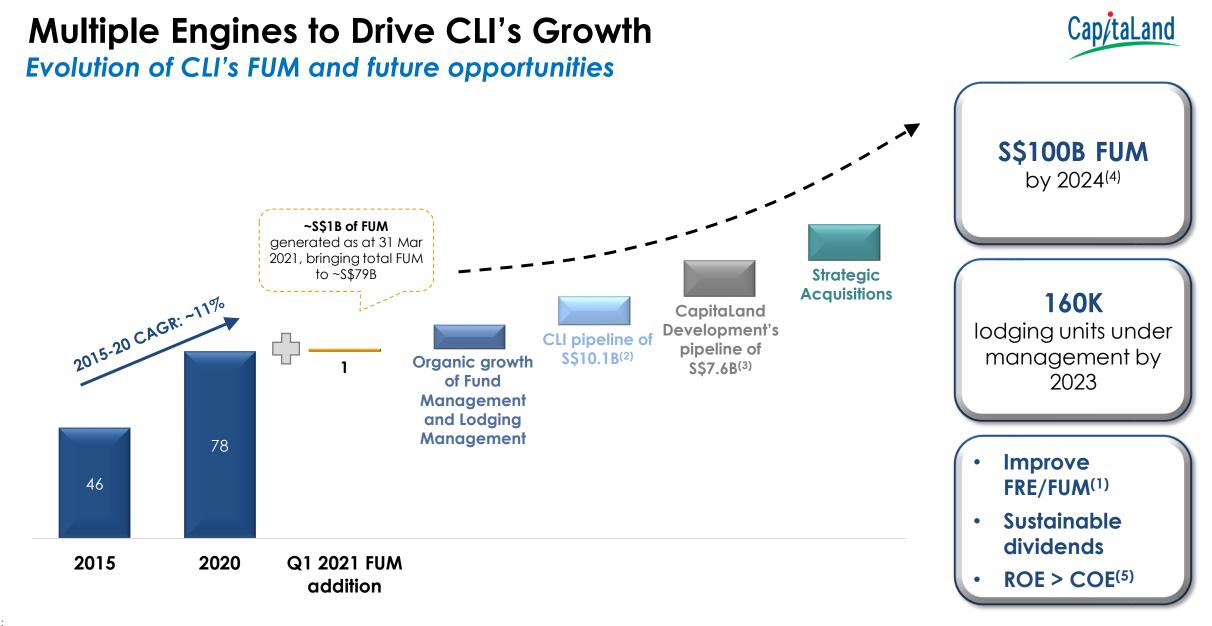
YTD 2021 divestments

Selected YTD 2021 divestments	Value (S\$M)	Seller / Buyer	
Somerset Xu Hui Shanghai, China	215.6	ART / Undisclosed Third-party	
ICON Cheonggye, Seoul, South Korea	166.4	CapitaLand / Undisclosed Third-party	
CapitaMall Minzhongleyuan, Wuhan, China	93.4	CLCT / Undisclosed Third-party	
75% stake in Galaxis, Singapore	540.0	CapitaLand / AREIT	
Three logistics properties in Australia	128.7	AREIT / Undisclosed Third-party	
Partial stakes in 6 Raffles City China Developments	9,565.1 ⁽⁵⁾	CapitaLand / Ping An	
Olinas Mall and Seiyu & Sundrug Higashimatsuyama, Greater Tokyo, Japan	520.0	CapitaLand / Undisclosed Third-party	
	570		



Notes:

- (1) Includes assets divested/transferred by CapitaLand and CapitaLand REITs/Business Trusts/Funds. Based on agreed property value (100% basis) or sales consideration
- (2) Average across FY 2018 FY 2020
- (3) Respective values based on effective stakes for the joint divestment of Xinsu Portfolio, Ascendas Innovation Towers and Ascendas Innovation Hub by CL (23%) and Ascendas Business Parks Fund 4 (77%)
- (4) Respective values based on effective stakes for the joint investment of Gallileo by CL (5.1%) and CCT (94.9%)
- (5) Divested partial stakes of approximately 17.8% to 25.0% (based on CapitaLand's effective stake in the respective projects pre and post transaction)



Notes:

- (1) Refers to fee Income from REITS and Fund Management/FUM of ~40bps, averaged over FY 2017 FY 2020
- (2) Based on RE AUM. Planned for monetisation in the next three to four years
- (3) Based on RE AUM. Exclude strata

(4) "CapitaLand Investor Day 2019" Presentation. 29 Nov 2019. https://investor.capitaland.com/newsroom/20191129_180556_C31_1DOYFH6F12ITGW2T.1.pdf

(5) Refers to Cost of Equity

Conclusion



Proposed Restructuring Is A Logical Step to Accelerate Growth of CapitaLand's Businesses and Drive Greater Shareholder Value



Key Positives

- Sharpen development mandate and investment management expertise to accelerate growth
- Immediate unlocking of value for Shareholders with the privatisation of development business
- Shareholders to continue to participate in the growth of CLI, which remains supported by the unique CapitaLand Ecosystem

CLI presents an attractive investment opportunity

A leading listed global REIM⁽¹⁾ Strong Asian presence Unique integrated platform with diversified RE and sector expertise GLOBAL Double-digit FUM growth⁽²⁾ and healthy margins **Diversified FUM base** Resilient, asset-light Lodging Management business **EXECUTION** Strong leadership team with relevant experience Global network of over 260 IAM⁽³⁾ specialists LEADERSHI

Notes

(1) By RE AUM, as at 30 Jun 2020. Source: IPE Top 150 Real Estate Investment Managers 2020

2) FY2015 - FY2020 CAGR of ~11%

(3) As at 7 Jul 2021 (As if the Scheme had been completed)

Important Dates and Times for EGM and Scheme Meeting

Important Dates and Times for EGM and Scheme Meeting



Latest date and time for lodgment of EGM and Scheme Meeting Proxy Forms	Saturday, 7 August 2021 at 2:00 p.m. and 2:15 p.m. respectively
Latest date and time to pre-register online to attend the EGM and Scheme Meeting	• Saturday, 7 August 2021 at 2:15 p.m.
Date and time of the EGM	• Tuesday, 10 August 2021 at 2:00 p.m.
Date and time of the Scheme Meeting	• Tuesday, 10 August 2021 at 2:15 p.m. (or in the event that the EGM concludes after 2:15 p.m., as soon thereafter following the conclusion of the EGM)
Expected last date of "cum" trading of the Shares on SGX-ST	On or around Thursday, 2 September 2021
Expected date and time of commencement of the "ex" trading of the Shares on SGX-ST	On or around Friday, 3 September 2021 at 9:00 a.m.
Expected date of trading suspension	On or around Friday, 3 September 2021
Expected Record Date	On or around Tuesday, 7 September 2021
Expected Effective Date	On or around Wednesday, 8 September 2021
Expected date for payment of the Cash Consideration	On or around Thursday, 16 September 2021
Expected date for the crediting of the CLI Shares and CICT Units to Shareholders pursuant to the DIS	On or around Thursday, 16 September 2021
Expected date for the delisting of the Shares and listing of CLI Shares	On or around Friday, 17 September 2021

Shareholder Resolutions To Be Approved



- The DIS Resolution to be approved at the EGM and the Scheme Resolution to be approved at the Scheme Meeting are
 INTER-CONDITIONAL
- The Offeror, CLA, will abstain from voting at both the EGM and Scheme Meeting

Resolutions	Approvals Thresholds
EGM (Proxy Form A)	
To approve the Capital Reduction and Distribution In Specie	Of all the CapitaLand Shares voted (in person or by proxy) at the EGM, at least 75% of CapitaLand Shares voted "For"
SCHEME MEETING (Proxy Form B)	
To approve the Scheme of Arrangement	Of all the CapitaLand Shares voted (in person or by proxy) at the Scheme Meeting, at least 75% of CapitaLand Shares voted "For"
To approve the Scheme of Arrangement	Of all the Shareholders present and voting (in person or by proxy) at the Scheme Meeting, more than 50% in number voted "For"

Possible Outcomes From Shareholders' Votes



Scenario 1	Outcome 1
EGM • The DIS Resolution is approved AND Scheme Meeting • The Scheme Resolution is approved	Subject to the approval of the DIS by the Court and the sanction of the Scheme by the Court, the DIS and the Scheme will proceed ⁽¹⁾ : 1. CapitaLand Investment Limited will be listed; and 2. CapitaLand Limited will be privatised and delisted.
Scenario 2	Outcome 2
The DIS Resolution at the EGM <u>and/or</u> the Scheme Resolution at the Scheme Meeting are/is not approved	The DIS and the Scheme will not proceed.

Opinion and Recommendation



Opinion Of The Independent Financial Adviser

An extract of the Independent Financial Adviser ("IFA") Letter is reproduced below:

- "....we are of the opinion that as of the Latest Practicable Date, from a financial point of view, the Consideration is **FAIR AND REASONABLE**.
- Accordingly, we advise the Independent Directors to recommend Shareholders to VOTE IN FAVOUR of the Scheme and the DIS."

Evercore

Recommendation Of The Independent Directors

An extract of the recommendation from the Independent Directors of the Company is set out below:

"The Independent Directors, having considered carefully the terms of the DIS and the Scheme and the advice given by the IFA in the IFA Letter, concur with the recommendation of the IFA in respect of the DIS and the Scheme. Accordingly, the Independent Directors recommend that Shareholders VOTE IN FAVOUR of the DIS at the EGM, and VOTE IN FAVOUR of the Scheme at the Scheme Meeting."



It is important that you read these extracts together with and in the context of the IFA Letter and recommendation of the Independent Directors in full, which can be found in paragraphs 16 and 17 of the Scheme Document – Letter to Shareholders. You are advised against relying solely on these extracts, which are only meant to draw attention to the conclusion and opinion of the IFA and the recommendation from the Independent Directors.

Actions Required from Shareholders



PLEASE READ THE NOTICE OF EGM AND NOTICE OF SCHEME MEETING

PLEASE SUBMIT PROXY FORM A OR THE E-PROXY FORM FOR THE EGM AND PROXY FORM B OR THE E-PROXY FORM FOR THE SCHEME MEETING WITH YOUR VOTING INSTRUCTIONS.

As a precautionary measure due to the COVID-19 situation in Singapore, you will not be able to attend the EGM and the Scheme Meeting (the "Meetings") in person. Therefore, please appoint the Chairman of the Meetings to vote on your behalf at the Meetings.

JOIN THE EGM AND SCHEME MEETING TO BE HELD VIRTUALLY, STARTING AT 2 P.M. AND 2.15 P.M.*, RESPECTIVELY ON 10 AUGUST 2021

Shareholders will have the opportunity to ask questions during the live Questions and Answers session at the Meetings. Shareholders may also submit questions prior to the Meetings

*Or in the event that the EGM concludes after 2.15 p.m., as soon as possible thereafter following the conclusion of the EGM 3

Resolutions requiring Shareholders' approval are detailed in each of the Notices for your information

The Scheme Document and Introductory Document containing detailed information on the DIS, the Scheme and CapitaLand Investment Limited are also available on the same website for your reference

Three Ways To Submit The Proxy Forms

Scan QR for direct access to the Shareholder Meetings Platform



By e-Proxy Forms (for Shareholders who are individuals only)**

By Email (for all Shareholders whether individuals or corporates)

By Mail (for all Shareholders whether individuals or corporates)

Proxy Form A or the e-Proxy Form (for EGM) must reach the Company's Share Registrar or be submitted no later than **2 p.m.** on **7 August 2021** and Proxy Form B or the e-Proxy Form (for Scheme Meeting) must reach the Company's Share Registrar no later than **2.15 p.m.** on **7 August 2021** to be valid.

**Instruments of proxy executed under a power of attorney on behalf of an individual or by executors on behalf of a deceased individual's estate may only be submitted by email or post.

3

REGISTER ONLINE BY 7 AUGUST 2021, 2.15 P.M.

Confirmation email with login details will be sent to authenticated Shareholders by 5:00 p.m. on Sunday, 8 August 2021.

Note:

All information and documents related to the EGM and Scheme Meeting are available at https://investor.capitaland.com/agm_egm.html

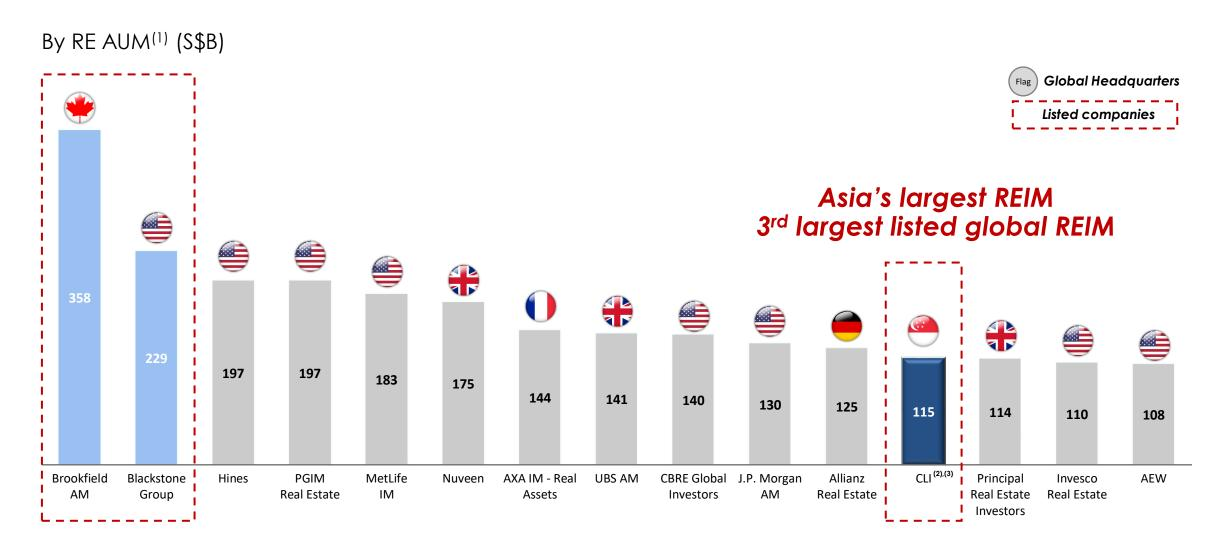
THANK YOU





Top 15 Global Real Estate Investment Managers





Source: IPE Top 150 Real Estate Investment Managers 2020

Notes:

(1) As at 30 Jun 2020, based on SGD/EUR = 1.545

(2) As at 31 Dec 2020. Represents total value of real estate managed by CapitaLand Group entities stated at 100% property carrying value. Includes RE AUM of lodging assets which are operational or under development

(3) CLI ranked 12th among REIMs based on RE AUM, as opposed to CapitaLand which was ranked 9th previously, given its transition towards an REIM from a RE manager

Notes:

(3) Includes Multi-family

(4) As at 31 Dec 2020; As at 31 Mar 2021, our coverage spans over 240 cities

RE AUM breakdown

Coverage in over 230⁽⁴⁾ cities across more than 30 countries • Long-standing presence and track record in core markets

Breakdown of CLI's RE AUM of ~S\$115B⁽¹⁾

Geography breakdown Sector breakdown India Other 3% Asia Office 13% 15% Lodging ⁽³⁾ China 31% 37% International **RE AUM**⁽¹⁾: 13% **RE AUM**⁽¹⁾: Integrated ~S\$115B ~S\$115B 18% Retail 20% Singapore New 34% Economy⁽²⁾ 16%

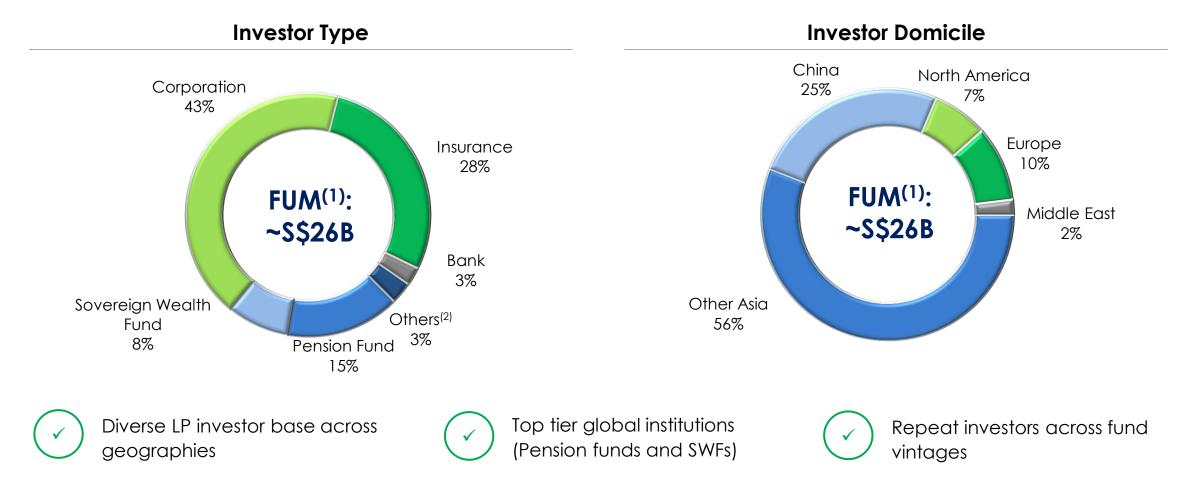


40

Highly Reputable Investment Manager With Established High Capital And Quality Capital Partners

Developed strong relationships with blue-chip capital partners

Breakdown of CLI's Unlisted Funds FUM of ~S\$26B⁽¹⁾



Notes: (1) As at 31 Dec 2020

(2) Others include HNWIs, Trust Companies, Investment Managers, Hedge Funds, Cooperatives, Securities Companies, Endowments, Government

CLD's Principal Properties⁽¹⁾ as at 31 Dec 2020





Ascent, Singapore	Rochester Commons, Singapore			
INCAPORE				
SCIENCE PARKENPO				

Property	City, Country	Effective interest (%)	Asset type
Ascendas-Xinsu Portfolio	Suzhou, PRC	49	Business Park / Industrial
Ascott Heng Shan Shanghai	Shanghai, PRC	100	Lodging
Capital Square	Shanghai, PRC	70	Integrated Development
CapitaMall SKY+	Guangzhou, PRC	100	Shopping Mall
Innov Center Phase II	Shanghai, PRC	100	Office
Raffles City Chongqing	Chongqing, PRC	100	Integrated Development
Suzhou Center Mall & Suzhou Center Office	Suzhou, PRC	50	Integrated Development
The Paragon Tower 6	Shanghai, PRC	99	Lodging
9 Tai Seng Drive	Singapore	100	Data Centre
Ascent	Singapore	100	Business Park
CapitaSpring	Singapore	45	Integrated Development
Jewel Changi Airport	Singapore	49	Shopping Mall
Rochester Commons	Singapore	100	Office

Notes:

(1) Property investments which constitute approximately 80% of the total effective valuation of the investment properties to be held under CLD as at 31 Dec 2020 (excluding the properties held through private funds). Please refer to Appendix 14 of the Scheme Document for further details

CLI's Principal Properties⁽¹⁾ as at 31 Dec 2020



Property	City, Country	Effective interest (%)	Asset type
Ascendas iHub Suzhou	Suzhou, PRC	100	Business Park
Hongkou Plaza	Shanghai, PRC	72.5	Integrated Development
Minhang Plaza	Shanghai, PRC	65	Integrated Development
CapitaMallTiangongyuan	Beijing, PRC	100	Shopping Mall
CapitaMall Westgate	Wuhan, PRC	100	Integrated Development
Dalian Ascendas IT Park	Dalian, PRC	100	Business Park
One iPark	Shenzhen, PRC	73	Office
Singapore-Hangzhou Science & Technology Park (Phase 1 & 2) $^{(2)}$	Hangzhou, PRC	80	Business Park
Tianjin International Trade Centre	Tianjin, PRC	100	Integrated Development
La Clef Tour Eiffel Paris	Paris, France	100	Lodging
International Tech Park Pune, Hinjawadi	Pune, India	78.5	IT Park
Olinas Mall ⁽³⁾	Tokyo, Japan	100	Shopping Mall
Shinjuku Front Tower	Tokyo, Japan	20	Office
Yokohama Blue Avenue	Yokohama, Japan	100	Office
Queensbay Mall (approximately 91.8% of aggregate retail floor area and 100% of car park bays)	Penang, Malaysia	100.0	Shopping Mall
79 Robinson Road (former CPF building)	Singapore	65	Office
Galaxis ⁽⁴⁾	Singapore	75	Business Park
ION Orchard	Singapore	50	Shopping Mall
Arlington Business Park	Reading, United Kingdom	100	Business Park
The Cavendish London	London, United Kingdom	100	Lodging
Deerwood Apartments	Corona, U.S.	100	Multi-family
Marquessa Villas	Corona, U.S.	100	Multi-family
Parkfield	Denver, U.S.	100	Multi-family
The Ashton	Corona, U.S.	100	Multi-family

Notes:

(1) Property investments which constitute approximately 80% of the total effective valuation of the investment properties under our Group, our joint ventures and our associates as at 31 Dec 2020 (excluding the properties held through Listed Funds and Unlisted Funds). Please refer to Appendix G of the Introductory Document for further details

(2) On 6 Nov 2020, CapitaLand, through its associates, entered into agreements to divest its 80% share of interest in the companies which hold Singapore-Hangzhou Science & Technology Park (Phase 1 & 2). The valuation stated is the agreed property value, being the value which was commercially negotiated with the purchaser. The divestment was completed on 18 Jun 2021. For the avoidance of doubt, no independent valuation has been undertaken for the purposes of the Introductory Document

(3) As announced by CapitaLand on 1 July 2021, CapitaLand completed the divestment of its 100% interest in Olinas Mall. The valuation stated is the agreed property value, being the value which was commercially negotiated with the purchaser. For the avoidance of doubt, no independent valuation has been undertaken for the purposes of the Introductory Document

4) On 4 May 2021, CapitaLand, through its indirect wholly-owned subsidiary, entered into a share sale agreement to divest its 75% interest in the company which holds Galaxis. The valuation stated is the agreed property value, being the value which was commercially negotiated with the purchaser. The divestment was completed on 30 Jun 2021. For the avoidance of doubt, no independent valuation has been undertaken for the purposes of the Introductory Document

Financials Summary of CLI



Summary income statement⁽¹⁾

	FY 2019	FY 2020	FY 2020 PF	1Q 2020	1Q 2021	1Q 2021 PF
Fee income-related business	770	786	799	204	223	223
Real estate investments ⁽²⁾	1,718	1,197	1,096	374	293	266
Total revenue	2,488	1,983	1,895	578	516	489
Cost of sales	(1,317)	(1,111)	(1,080)	(309)	(243)	(238)
Gross profit	1,171	872	815	269	273	251
Other operating income	702	364	536	37	60	57
Administrative expenses	(432)	(475)	(715)	(127)	(123)	(124)
Other operating expenses	(58)	(918)	(937)	*	(3)	(3)
Profit from operations	1,383	(157)	(301)	179	207	181
Finance costs	(327)	(377)	(372)	(87)	(92)	(89)
Share of results of associates and JVs	965	(25)	307	129	131	126
Profit / (loss) before tax	2,021	(559)	(366)	221	246	218
Tax expense	(273)	(114)	(81)	(33)	(30)	(28)
Profit / (loss) for the year / period	1,748	(673)	(447)	188	216	190
Profit attributable to shareholders	1,444	(559)	(317)	163	190	168
Basic EPS (S\$ cents)	54.4	(19.9)	(6.1)	5.9	6.8	3.2

Notes:

(1) Refer to the Introductory Document for further details

(2) Includes Corporate, others & intercompany elimination

(3) Amounts do not reconcile due to effects of different basis of preparation for the pro forma balance sheet and pro forma statement of cash flows

* Amount less than \$\$1 million

** Net debt/equity for Proforma FY 2020 and Proforma 1Q 2021 is 0.56x and 0.55x respectively. Net debt/equity represents gross debts less cash over total equity

Summary balance sheet and gearing (1),**

	FY 2019	FY 2020	FY 2020 PF	1Q 2021	1Q 2021 PF
Cash and cash equivalents	1,421	1,736	3,273 ⁽³⁾	1,638	3,201 ⁽³⁾
Investment properties	16,256	15,852	15,649	16,234	16,044
Associates and JVs	13,693	13,198	12,526	13,355	12,674
Other assets	7,472	7,437	4,073	7,299	3,871
Total assets	38,842	38,223	35,521	38,526	35,790
Total debt	8,133	8,466	13,796	8,435	13,789
Other liabilities	14,133	14,023	2,855	14,075	2,923
Total liabilities	22,266	22,489	16,651	22,510	16,712
Total equity	16,576	15,734	18,870	16,016	19,078

Summary cash flow statement (1)

	FY 2019	FY 2020	FY 2020 PF	1Q 2020	1Q 2021	1Q 2021 PF
Net cash flows from operating activities	317	183	159	36	205	205
Net cash flows from investing activities	58	1,068	2,057	(355)	(114)	(118)
Net cash flows from financing activities	(48)	(972)	(310)	263	(173)	(171)
Net increase in cash and cash equivalents	327	279	1,906	(56)	(82)	(84)
Cash and cash equivalents at start of year	1,032	1,354	1,354	1,354	1,678	3,305
Others	(5)	45	45	21	(6)	(6)
Cash and cash equivalents at end of year / period	1,354	1,678	3,305 ⁽³⁾	1,319	1,590	3,215 ⁽³⁾

Glossary



Term	Definition
AM	Asset Management
BT	Business Trust
CAGR	Compound Annual Growth Rate
COE	Cost of Equity
FM	Fund Management (IAM + PM)
FRE	Fee Related Earnings; Refers to IAM fee revenue from CLI listed funds and unlisted funds (private funds and/or investment vehicles (including but not limited to programs, joint ventures and co-investments managed by our Group from time to time)
FUM	Funds Under Management; Refers to the share of total assets under CLI listed funds and unlisted funds (private funds and/or investment vehicles (including but not limited to programs, joint ventures and co-investments managed by our Group from time to time)
IAM	Investment and Asset Management
M	Investment Management
IP	Investment Properties
LM	Lodging Management
LPD	Last Practicable Date
PBSA	Purpose-Built Student Accommodation; refers to housing specifically built for students by private commercial developers
PM	Property Management
RE AUM	Represents total value of real estate managed by CapitaLand Group entities stated at 100% property carrying value. Includes RE AUM of lodging assets which are operational and under development
REIM	Real Estate Investment Manager
RevPAU	Revenue Per Available Unit
ROE	Return on Equity
ROFR	Right of first refusal
SWF	Sovereign Wealth Fund
SR	Serviced Residences

Listed Funds/Unlisted Funds / Programs / JVs			
ACBPF 4	Ascendas China Business Parks Fund 4		
AILP	Ascendas India Logistics Programme		
AIT	Ascendas India Trust		
AKOPREIT 5	Ascendas Korea Office Private REIT 5		
AREIT	Ascendas Reit		
ART	Ascott Residence Trust		
ASRGF	Ascott Serviced Residence (Global) Fund		
CAPI	CapitaLand Asia Partners I and co-investments		
CICT	CapitaLand Integrated Commercial Trust		
CLCT	CapitaLand China Trust		
CLMT	CapitaLand Malaysia Trust (Renamed from CMMT or CapitaLand Malaysia Mall Trust. The name change is in the process of being formalised)		
CVCF I	CapitaLand Vietnam Commercial Fund I		
KDCF I	Korea Data Centre Fund I		
KDCF II	Korea Data Centre Fund II		
RCCIP III	Raffles City China Investment Partners III		
RCCIV	Raffles City China Income Ventures Limited		
RCCN JV	Raffles City Changning JV		



For enquiries, please contact Ms Grace Chen, Head, Investor Relations Direct: (65) 6713 2883 Email: grace.chen@capitaland.com **CapitaLand Limited (https://www.capitaland.com)** 168 Robinson Road #30-01 Capital Tower Singapore 068912 Tel: (65) 6713 2888 Fax: (65) 6713 2999 Email: groupir@capitaland.com